HCAD Application Instructions

Priority applications due: October 11, 2024

Standard application due: February 28, 2025

Admission Criteria can be found at: www.uwec.ly/HCAD

Students generally apply during their sophomore year

Please note:

*If you are still under 42 completed credits in spring but can meet all non-Administrative Residency (Practicum) degree requirements by May 2026, and want to start administrative residency in June 2026, YOU SHOULD STILL APPLY THIS SPRING, since **SPRING 2025** is the **LAST opportunity to apply for a spot in the 2026-27 administrative residency cohort!**

- ** On occasion, Conditional Admission or a Deferred Decision may be considered for those below the minimum GPA, dependent on circumstances and available space.
- Follow the steps in the attached packet to complete your HCAD application. Once complete, application materials should be submitted by the due date, online here:

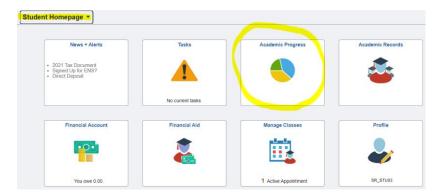
HCAD Application Submission

Once you access the online application, you will provide information about yourself (information can be found on your **degree audit** and **unofficial transcript**). You will also need to upload pdf **files** of the following documents:

- HCAD Application Essay
- Planner Report
- ARCC Advisor email/signature approving your plan
- Unofficial Transcript

Step #1 - Degree Audit (more information about degree audits)

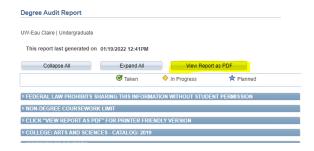
- Log into Camps
- On the Student Homepage, select the Academic Progress tile



From the menu, select Degree Audit



Select the option to "View Report as PDF"



Save your Degree Audit as a PDF. You should name your document "Your Last Name Degree Audit". For example, "Smith Degree Audit."



Step #2 - Academic Plan

Using your resources, develop a semester-by-semester plan in your CampS Planner to complete **ALL** degree requirements. Resources include:

Your Degree Audit

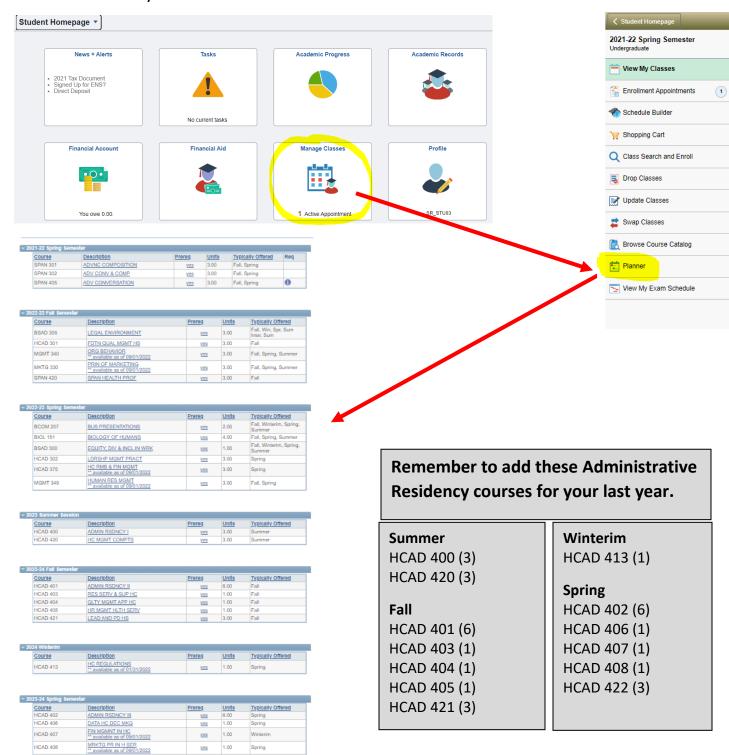
HCAD 408

HCAD 422

HCAD 4-Year Sample Plan (can be found in the catalog)

1.00

Meet with your ARCC Advisor



Step #3 - Planner Report

Once your CampS Planner is complete and accurate, generate a degree audit based on your planner.



- The on-line version of your Planner Report will appear. Select "view report as pdf".
- Read over your pdf Planner Report carefully and be sure all requirements are satisfied (except admission to HCAD).
- Save your Degree Audit as a PDF. You should name your document "Your Last Name Planner Report". For example, "Smith Planner Report."



Step #4 – ARCC Advisor Approval

- Five business days prior to the application deadline or sooner, e-mail the PDF version of your Planner Report to your ARCC Advisor for review.
- When your ARCC Advisor replies and approves your plan, save that e-mail as a PDF so you can upload it with your other application documents.

Step #5 - Unofficial Transcript

- Generate your unofficial transcript in MyBlugold CampS (click on the link for a short tutorial)
- Save your unofficial Transcript as a PDF. You should name your document "Your Last Name Unofficial Transcript". For example, "Smith Unofficial Transcript."

Step #6 - Essay

- Start early!
- Your essay (and application) will be evaluated on how well thought out and written it is, as well as how you address the questions below.
- Be concise; the essay should not exceed two, double-spaced pages.
- We want to know how your participation in the program will add value to you, your classmates, the program, and the profession.
- We recommend utilizing the <u>Business Writing Studio</u> and the <u>Center for Writing</u>
 Excellence
 - What do you bring or have to offer the HCAD program and your future classmates?
 - O Why do you want to receive a degree in Health Care Administration?
 - What have you done to prepare yourself for a future in Health Care
 Administration (work or volunteer experiences, books, or articles you've read, activities you participated in, etc.)?
 - O What do you see yourself doing in five to ten years?

Step #7 - Application submission

- Click here to complete and submit your HCAD Application.
 - o Priority applications due: October 11, 2024
 - Standard application due: February 28, 2025